



Early Development Index (EDI) District Profile Report

Irvine Unified School District

2021-22







EARLY DEVELOPMENT INDEX (EDI) OVERVIEW

What is the EDI? The EDI is an assessment filled out on all children in kindergarten that was developed by the Offord Centre for Child Studies at McMaster University in Canada. First 5 Orange County, which invests in building an early childhood system of care to ensure that all children in Orange County reach their full potential, is leading this effort in partnership with the UCLA Center for Healthier Children, Families and Communities.

What does the EDI measure? The EDI includes five key developmental areas and 16 sub-areas, and is used to produce holistic, community-level measures of childhood development during the kindergarten year. The EDI is *not* designed to screen, identify, or diagnose individual children. The EDI can be used to monitor populations of children over time, report on populations of children in different communities, predict how groups of children will do in elementary school, and inform policies concerning young children and their families. As a population-level measure, the EDI data presents a snapshot of where children are most on track (developmental area) or ready (developmental sub-area).

What data are presented in this report? This report presents data on the percentage of children who are "on track," "at risk," and "vulnerable" by each of the five developmental areas. It also presents data on children who are "ready," "somewhat ready," or "not ready" for school on the 16 developmental sub-areas. Note that there is not a one-to-one match between the percentages reported in the sub-area categories and the percentages reported in the area level categories.

Data for your district are presented compared to all districts in Orange County. Data are also presented for your district—over time—for the data collection waves of 2015, 2018, and 2022.²

What about equity and the EDI? First 5 Orange County is proud of the comprehensive kindergarten readiness data provided through the EDI. At the same time, we know that data provide a snapshot of how children are doing, and that children and families are more complex than a single data point or even a set of data. In our effort to embrace diversity and inclusion as strengths, we are committed to using our EDI data to identify disparities in outcomes for young children and are careful to present data in a way that does not create or perpetuate disparities. As we share the EDI data with our communities, we are working to promote diversity, address inequities in children's health, development, and early learning, and to incorporate the voices of the families we serve as we use the EDI to create practice and policy change.

How can someone get more information? If you would like to receive further information about the EDI or to request additional data, please visit the First 5 Orange County EDI website: https://first5oc.org/resources/edi/

¹ https://first5oc.org/wp-content/uploads/2017/08/EDI-OC-Predictive-Validity-report-v1-5-18-17.pdf

² 2015 data collection includes data collected in 2013, 2014, and 2015; 2018 data collection includes data collected in 2016, 2017, and 2018. In 2022, EDI data were collected in one "wave", meaning all the districts and schools participated in the same year. 2015, 2018, and 2022 data waves reflect 100% school participation.



EDI DESCRIPTIVE CHARACTERISTICS

Figure 1 presents information about the EDI data collected and the demographic characteristics of the children with EDI records from the data collected during the **2021/22 school year** for participating schools from your district as well as all districts in Orange County.

FIGURE 1. DESCRIPTIVE CHARACTERISTICS

		FIED SCHOOL TRICT	ALL DISTRICTS IN ORANGE COUNTY		
EDI Data Collection	N	%	N	%	
EDI Records Collected	2,127		24,317		
EDI Records Valid for Analysis	2,073	97%	23,893	98%	
Participating Schools in District	29	100%	388	100%	
Student Demographics	N	%	N	%	
Race/ethnicity*					
African American/Black	39	2%	265	1%	
American Indian/Alaskan Native	9	0.4%	76	0.3%	
Asian	903	44%	4,016	17%	
Hispanic, Latino/a	311	15%	11,743	50%	
Native Hawaiian or other Pacific Islander	5	0.2%	134	1%	
White	554	27%	5,266	22%	
Other/Multiracial	237	12%	2,171	9%	
Mean Age (years, months)	6 years,	0 months	6 years, 0 months		
Females	1,001	48%	11,914	50%	
Mean Days Absent	6.6	6.6 days		7.7 days	
Students with English Language Learner (ELL) Status	516	25%	7,123	30%	
Students with an Individualized Education Plan (IEP)	149	7%	2,003	8%	
Considered Ready for Kindergarten on Child's First Day	1,796	89%	18,065	79%	
Students with Transitional Kindergarten Experience	278	17%	4,573	25%	
Students Appear Sleepy During School Day	72	4%	1,355	6%	
Students Health*: Good Health	1,571	78%	14,817	64%	
Average Health	447	22%	8,052	35%	
Poor Health	7	0.3%	414	2%	

Data Sources: 1) District data for race/ethnicity, age, gender, days absent, ELL status, IEP status, and FRPL; 2) Teacher Reported EDI Checklist for assessment questions, and special problems.

^{*} Due to missing data, the percents may not add up to 100%.



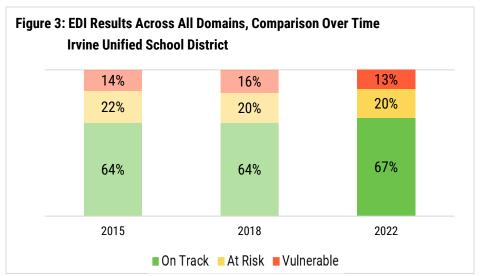
EDI RESULTS BY DEVELOPMENTAL AREA

The information below presents EDI data collected during the 2021/22 school year for participating schools from your district as well as all districts in Orange County (Figure 2), followed by a chart of your district's data by EDI data collection wave (Figure 3).

FIGURE 2: PERCENTAGE OF CHILDREN ON TRACK AND NOT ON TRACK BY DEVELOPMENTAL AREA: COMPARISON OF INDIVIDUAL DISTRICT (N=2,073) TO ALL PARTICIPATING DISTRICTS IN ORANGE COUNTY (N=23,893)

	OLIII DDEN	CHILDREN NO	ILDREN NOT ON TRACK		CHILDREN NOT ON TRACK	
	CHILDREN ON TRACK	Developmentally At Risk	Developmentally Vulnerable	ON TRACK	Developmentally At Risk	Developmentally Vulnerable
	IRVINE	NE UNIFIED SCHOOL DISTRICT		ALL DISTRICTS IN ORANGE COUNTY		
Physical Health & Well-being	89%	8%	4%	81%	12%	7%
Social Competence	84%	11%	5%	78%	13%	9%
Emotional Maturity	86%	10%	4%	81%	12%	7%
Language & Cognitive Development	85%	11%	4%	71%	18%	11%
General Knowledge & Communication	84%	11%	5%	76%	15%	9%
Across All Domains	67%	20%	13%	53%	25%	22%

Data Source: Teacher Reported EDI Checklist. Totals of 99 percent and 101 percent are due to rounding.





EDI RESULTS BY DEVELOPMENTAL SUB-AREA

The information below presents EDI data collected during the 2021/22 school year for participating schools from your district as well as all districts in Orange County (Figure 4), followed by charts of your district's data by EDI data collection wave (Figures 5-9).

FIGURE 4: PERCENTAGE OF CHILDREN READY, SOMEWHAT READY, AND NOT READY BY DEVELOPMENTAL SUB-AREA: COMPARISON OF INDIVIDUAL DISTRICT TO ALL DISTRICTS IN ORANGE COUNTY

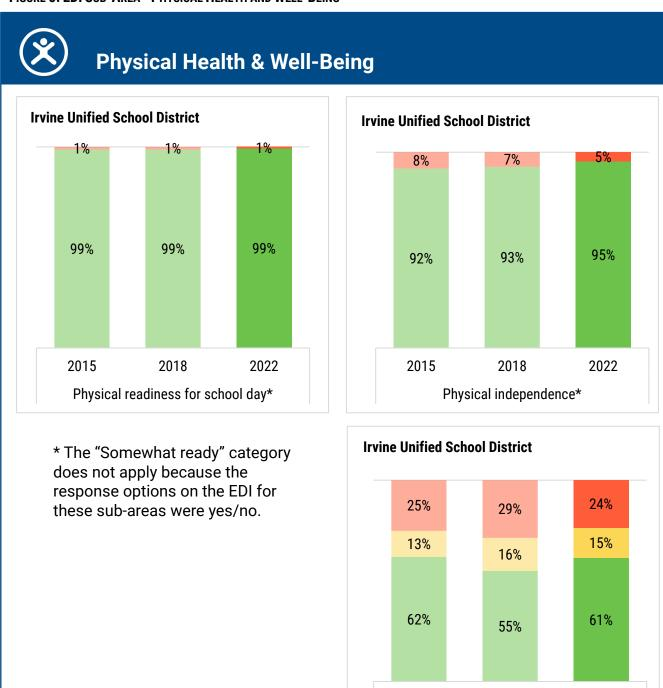
	IRVINE UNIFIED SCHOOL DISTRICT			ALL DISTRICTS IN ORANGE COUNTY				
Sub-Area	N	Ready	Somewhat Ready	Not Ready	N	Ready	Somewhat Ready	Not Ready
Physical Health & Well-Being								
Physical readiness for school day*	2,073	99%	N/A	1%	23,883	98%	N/A	2%
Physical independence*	2,048	95%	N/A	5%	23,863	91%	N/A	9%
Gross and fine motor skills	2,072	61%	15%	24%	23,886	53%	16%	32%
		Social	Compet	ence				
Overall social competence	2,068	53%	39%	8%	23,880	46%	43%	11%
Responsibility and respect	2,073	81%	15%	4%	23,892	75%	18%	8%
Approaches to learning	2,073	67%	25%	8%	23,893	60%	28%	12%
Readiness to explore new things	2,065	89%	10%	1%	23,699	82%	16%	2%
		Emotic	onal Mat	urity				
Prosocial and helping behavior	1,871	39%	32%	29%	22,630	41%	30%	29%
Anxious and fearful behavior	2,071	93%	6%	1%	23,875	89%	9%	2%
Aggressive behavior	2,063	93%	3%	3%	23,823	87%	6%	7%
Hyperactive and inattentive behavior	2,070	78%	12%	10%	23,845	73%	13%	14%
La	nguag	je & Co	gnitive	Develo	pment			
Basic literacy skills	2,073	89%	8%	3%	23,737	77%	15%	8%
Interest in literacy/numeracy and memory	2,057	86%	8%	6%	23,610	78%	10%	12%
Advanced literary skills	2,068	89%	3%	7%	23,512	78%	6%	16%
Basic numeracy skills	2,068	92%	4%	4%	23,813	83%	6%	11%
Communication Skills and General Knowledge								
Communication Skills and General Knowledge	2,071	50%	22%	28%	23,868	42%	22%	36%

Data Source: Teacher Reported EDI Checklist. Totals of 99 percent and 101 percent are due to rounding.

*The "somewhat ready" category does not apply because the response options on the EDI for these sub-areas was yes/no.



FIGURE 5: EDI SUB-AREA - PHYSICAL HEALTH AND WELL-BEING



Data Source: Teacher Reported EDI Checklist. Totals of 99 percent and 101 percent are due to rounding.

■ Ready ■ Somewhat Ready ■ Not ready

2015

2018

Gross & fine motor skills

2022



FIGURE 6: EDI SUB-AREA - SOCIAL COMPETENCE

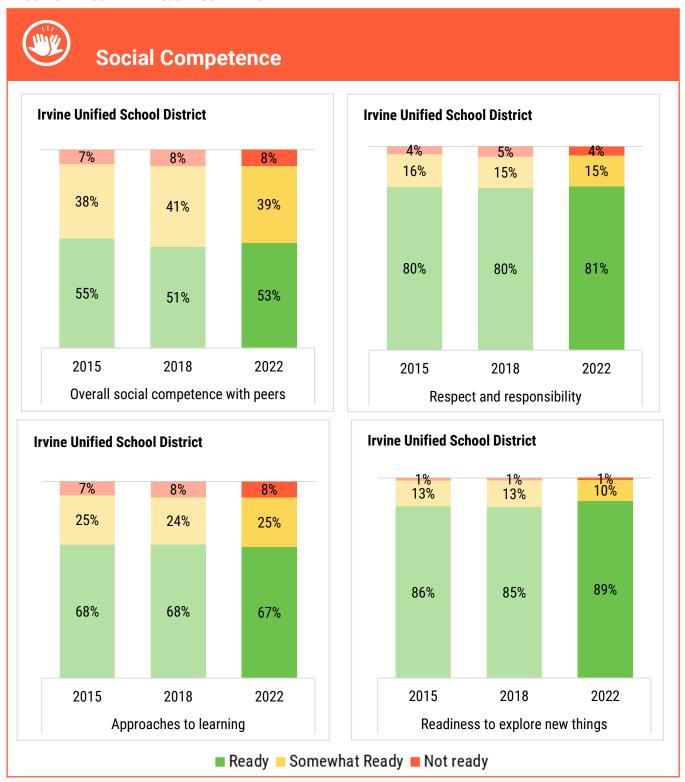




FIGURE 7: EDI SUB-AREA - EMOTIONAL MATURITY

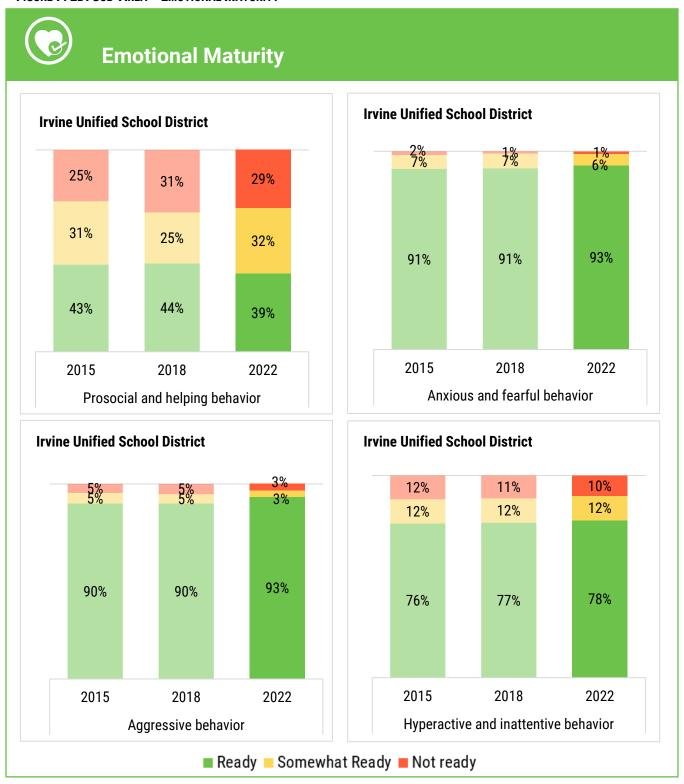




FIGURE 8: EDI SUB-AREA - LANGUAGE & COGNITIVE DEVELOPMENT

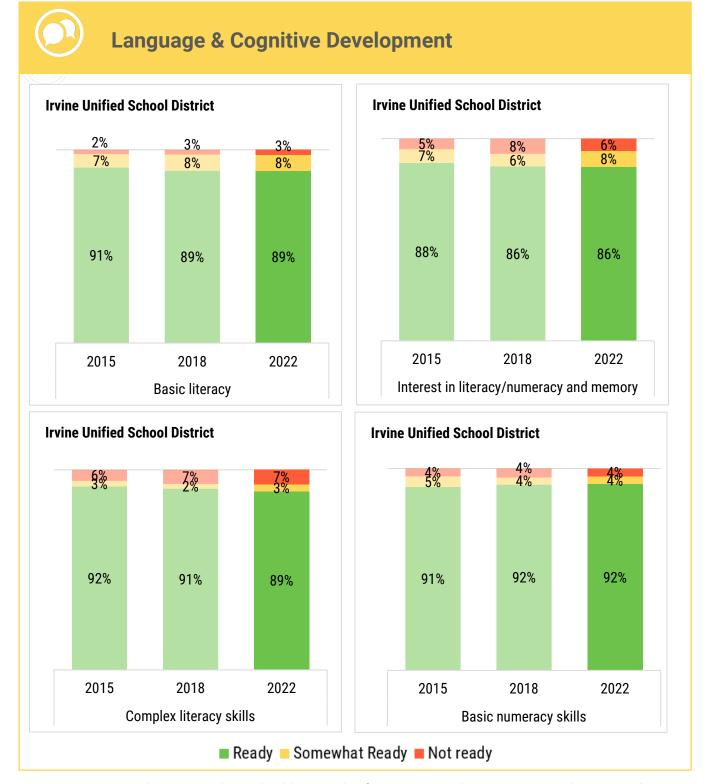
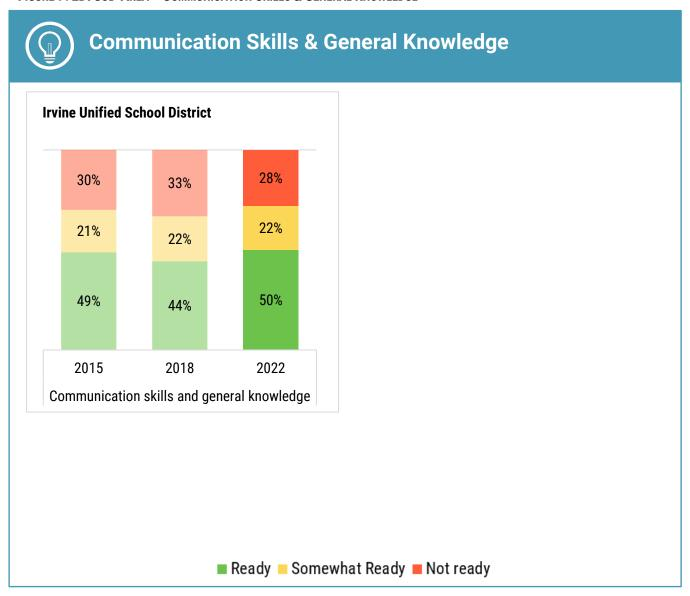




FIGURE 9: EDI SUB-AREA - COMMUNICATION SKILLS & GENERAL KNOWLEDGE



APPENDIX A: EDI SUB-AREA **D**ETAILS

AREA	SUB-AREA	EDI QUESTIONS CONTRIBUTING TO SUB-AREA	WHAT "READY FOR SCHOOL" LOOKS LIKE	WHAT "NOT READY FOR SCHOOL" LOOKS LIKE		
	Physical readiness for school day	 Over- or underdressed for school-related activities Too tired/sick to do school work Late Hungry 	Children who never or almost never experienced being dressed inappropriately for school activities, coming to school late, hungry, or tired.	Children have at least sometimes experienced coming unprepared for the school day by being dressed inappropriately, coming to school late, hungry, or tired.		
Physical Health and Well-being	Physical independence	 Independent in bathroom habits most of the time Shows an established hand preference Well-coordinated Sucks a thumb/finger 	Children who are independent looking after their needs, have an established hand preference, are well coordinated, and do not suck a thumb/finger.	Children range from those who have not developed one of the three skills (independence, handedness, coordination) and/or suck a thumb to those who have not developed any of the skills and suck a thumb.		
	Gross and fine motor skills	 Proficient at holding a pen, crayons, or a paintbrush Ability to manipulate objects Ability to climb stairs Level of energy throughout the school day Overall physical development 	Children who have an excellent ability to physically tackle the school day and have excellent or good gross and fine motor skills.	Children range from those who have an average ability to perform skills requiring gross and fine motor competence and good or average overall energy levels, to those who have poor fine and gross motor skills, overall energy levels, and physical skills.		
	Overall social competence	 Overall social/emotional development Ability to get along with peers Plays and works cooperatively with other children Able to play with other children Shows self-confidence 	Children with excellent/good overall social development, very good ability to get along with other children and play with various children, usually cooperative and self-confident.	Children who have average to poor overall social skills, low self-confidence and are rarely able to play with various children and interact cooperatively.		
Social Competence	Responsibility and respect	 Follows rules and instructions Respects the property of others Demonstrates self-control Demonstrates respect for adults Demonstrates respect for other children Accepts responsibility for actions Takes care of school materials Shows tolerance to someone who made mistake 	Children who always or most of the time show respect for others and for property, follow rules and take care of materials, accept responsibility for actions, and show self-control.	Children who only sometimes or never accept responsibility for actions, show respect for others and for property, demonstrate self-control, and are rarely able to follow rules and take care of materials.		
	Approaches to learning	 Listens attentively Follows directions Completes work on time Works independently Works neatly and carefully Able to solve day-to-day problems by him/herself Able to follow one-step instructions Able to follow class routines without reminders Able to adjust to changes in routines 	Children who always or most of the time work neatly, independently, and solve problems, follow instructions and class routines, easily adjust to changes.	Children who only sometimes or never work neatly, independently, are rarely able to solve problems, follow class routines and do not easily adjust to changes in routines.		

AREA	SUB-AREA	EDI QUESTIONS CONTRIBUTING TO SUB-AREA	WHAT "READY FOR SCHOOL" LOOKS LIKE	WHAT "NOT READY FOR SCHOOL" LOOKS LIKE
	Readiness to explore new things	 Curious about the world Eager to play with a new toy Eager to play a new game Eager to play with/read a new book 	Children who are curious about the surrounding world, and are eager to explore new books, toys and games.	Children who only sometimes or never show curiosity about the world, and are eager to explore new books, toys and games.
Emotional Maturity	Prosocial and helping behavior	 Tries to help someone who is hurt Volunteers to help clear up a mess someone else has made Will try to stop a quarrel or dispute Offers to help other children who have difficulty with a task Comforts a child who is crying or upset Spontaneously helps to pick up objects which another child has dropped Invites bystanders to join a game Helps other children who are feeling sick 	Children who often show most of the helping behaviors: helping someone hurt, sick or upset, offering to help spontaneously, and invite bystanders to join in.	Children who never or almost never show most of the helping behaviors; they do not help someone hurt, sick or upset, do not spontaneously offer to help, or invite bystanders to join in.
	Anxious and fearful behavior	 Is upset when left by a parent/guardian Seems to be unhappy, sad, or depressed Appears fearful or anxious Appears worried Cries a lot Nervous, high-strung, or tense Incapable of making decisions Shy 	Children who rarely or never show most of the anxious behaviors, they are happy and able to enjoy school, and are comfortable being left at school by caregivers.	Children who often show most of the anxious behaviors; they could be worried, unhappy, nervous, sad or excessively shy, indecisive; and they can be upset when left at school.
	Aggressive behavior	 Gets into physical fights Bullies or is mean to others Kicks, bites, hits other children or adults Takes things that do not belong to him/her Laughs at other children's discomfort Disobedient Has temper tantrums 	Children who rarely or never show most of the aggressive behaviors; they do not use aggression as means of solving conflict, do not have temper tantrums, and are not mean to others.	Children who often show most of the aggressive behaviors; they get into physical fights, kick or bite others, take other people's things, are disobedient or have temper tantrums.
	 Can't sit still, restless Distractible, has trouble sticking to any activity Fidgets Impulsive, acts without thinking Has difficulty awaiting turn in games or groups Cannot settle for more than a few moments Inattentive 		Children who never show most of the hyperactive behaviors; they are able to concentrate, settle to chosen activities, wait their turn, and most of the time think before doing something.	Children who often show most of the hyperactive behaviors; they could be restless, distractible, impulsive; they fidget and have difficulty settling into activities.

AREA	SUB-AREA	EDI QUESTIONS CONTRIBUTING TO SUB-AREA	WHAT "READY FOR SCHOOL" LOOKS LIKE	WHAT "NOT READY FOR SCHOOL" LOOKS LIKE
	Basic literacy skills	 Knows how to handle a book Able to identify at least 10 letters of the alphabet Able to attach sounds to letters Showing awareness of rhyming words Able to participate in group reading activities Experimenting with writing tools Aware of writing directions in English Able to write his/her own name in English 	Children who have all of the basic literacy skills: know how to handle a book; can identify some letters and attach sounds to some letters; show awareness of rhyming words; know the writing directions; and are able to write their own name.	Children who do not have most of the basic literacy skills: they have problems with identifying letters or attaching sounds to them, rhyming; may not know the writing directions and even how to write their own name.
Language and Cognitive Development	Interest in literacy/ numeracy and memory	 Generally interested in books Interested in reading Able to remember things easily Interested in mathematics Interested in games involving numbers 	Children who show interest in books and reading, math and numbers; and have no difficulty remembering things.	Children who may not show interest in books and reading, or math and number games, or both; and may have difficulty remembering things.
	Advanced literacy skills	 Able to read simple words Able to read complex words Able to read simple sentences Interested in writing voluntarily Able to write simple words Able to write simple sentences 	Children who have at least half of the advanced literacy skills: reading simple, complex words or sentences; writing voluntarily writing simple words or sentences.	Children who have only up to one of the advanced literacy skills; who cannot read or write simple words or sentences; and rarely write voluntarily.
	Basic numeracy skills	 Able to sort and classify objects by a common characteristic Able to use one-to-one correspondence Able to count to 20 Able to recognize numbers 1-10 Able to say which number is bigger of the two Able to recognize geometric shapes Understands simple time concepts 	Children who have all of the basic numeracy skills: can count to 20 and recognize shapes and numbers; compare numbers; sort and classify; use one-to-one correspondence; and understand simple time concepts.	Children who have marked difficulty with numbers; cannot count, compare, or recognize numbers; may not be able to name all the shapes and may have difficulty with time concepts.
Communication Skills and General Knowledge	Communication Skills and General Knowledge	 Ability to use language effectively in English Ability to listen in English Ability to tell a story Ability to take part in imaginative play Ability to communicate own needs in a way understandable to adults & peers Ability to understand on first try what is being said to him/her Ability to articulate clearly, without sound substitutions Answers questions showing knowledge about the world 	Children who have excellent or very good communication skills; can communicate easily and effectively, can participate in story-telling or imaginative play, articulate clearly, shows adequate general knowledge, and are proficient in their native language.	Children who range from being average to very poor in effective communication, may have difficulty in participating in games involving the use of language, may be difficult to understand and may have difficulty understanding others; may show little general knowledge and may have difficulty with their native language.